# VEGA

# **VEGASOURCE 82**

# **Version X (standard version)**

# Source holder for source capsules



## **Application area**

The VEGASOURCE 82 is used for the reception of a radionuclide which is used as radiation source for the radiometric limit level, level and density measurements. The design of VEGASOURCE 82 offers an optimum shielding and protects the integrated gamma radiator reliably.

#### Your benefit

- Reliable shielding allows use without control areas
- Reduced space requirement and simple mounting
- Operational reliability through pneumatic ON/OFF switching (optional)

#### **Function**

The radioactive isotope inside the source holder VEGASOURCE 82 emits gamma rays. The VEGASOURCE 82 is mounted on the vessel or the pipeline, directly opposite the sensor. The source holder shields the environment against the gamma rays and protects the radioactive isotope against mechanical or chemical damage. In case of large measuring ranges, two or more source holders are used.

#### **Technical data**

Source Cs-137 Shielding material Lead

Outer housing 316L or steel (1.0619) with PUR textured

paint RAL 1018

Number of the half-value 8.6 HWS

layers

Max. permissible activity 7.4 GBq (200 mCi)

of the radioactive source

Exit angle 5°, 30°, 40°, 45° or 60° Width of the exit channel 10° in all versions

Safety facility Padlock

Attenuation of the useful approx. 0.3 half-value layers (attenuation

beam factor = 1.2)

Ambient, storage and transport temperature -50 ... +200 °C (-58 ... +392 °F)

Flame resistance +821 °C (+1510 °F) for 30 minutes

Weight approx. 34 kg (75 lbs)

## Materials

The housing and the flange are made of steel or stainless steel, the internal parts and the source insert of stainless steel. Lead is used as shielding material.

You will find a complete overview of the available materials in the "configurator" on our homepage at <a href="www.vega.com/configurator">www.vega.com/configurator</a>.

# Versions

The source container VEGASOURCE 82 is available in different versions that meet the special safety requirements for source handling.

The ON or OFF switch position can be secured with a lock. A version with pneumatic drive for switching on and off (remote control) is available. This version has proximity switches for remote indication of the switching status.

#### **Shipment**

Radioactive sources can only be shipped when a handling permit or an import license is available. The transport is carried out in a type A packaging in accordance with the European Agreement concerning the International Carriage of Dangerous Goods (ADR and DGR/IATA). The source holder VEGASOURCE 82 is sufficient as type A packaging (IATA regulations) for the transport of the radioactive source. The source holder is shipped in switch position OFF. The position is secured by a lock.

#### **Approvals**

Worldwide approvals are available for VEGA instruments, e.g. for use in hazardous areas.

The technical data in the respective safety instructions are valid for approved instruments (e.g. with Ex approval). In some cases, these data can differ from the data listed herein.

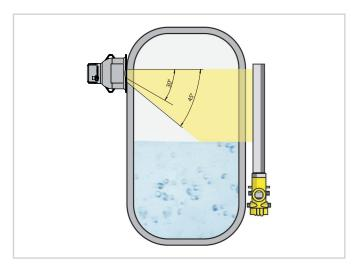
You can find detailed information on the existing approvals with the appropriate product on our homepage.



#### Adjustment

The radiation may only be switched on by qualified personnel. The radiation is switched on mechanically via a swivelling insert that is rotated clockwise by 180° or via a pneumatic switching mechanism. The switching status is clearly visible via distinct labelling. If it is used properly and the specified ambient and operating conditions are maintained, the source holder requires no maintenance or inspection.

## **Mounting instructions**



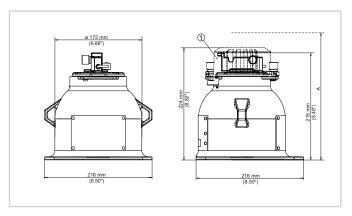
Orientation - Source holder

Beam angle 30° and 45°

The source container can be mounted with a nozzle directly on the vessel or tube (unpressurized and not in contact with the process). The mounting can be carried out, for example, on L-profiles or a mounting plate. Make sure there is a hole in the mounting plate for the radiation beam to pass through. The exit channel is on the same level as the transport lug of the source holder. For continuous level measurement, the source holder must be mounted slightly above or at the height of the max. level. The radiation must be exactly directed to the sensor on the opposite side.

## **Dimensions**

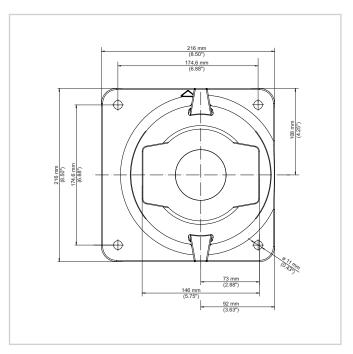
## **VEGASOURCE 82**



Dimensions VEGASOURCE 82 (75 mm free height for removing the cover)

- D 251 mm
- h 279 mm
- A 479 mm (free height for source exchange)

#### Base



Base plate with mounting holes

#### Information

You can find further information on the VEGA product line on our homepage.

In the download section of our homepage you'll find operating instructions, product information, industry brochures and approval documents as well as device and adjustment software.

## Instrument selection

On our homepage under " *Products*" you can select the suitable measuring principle and instrument for your application.

There you will also find detailed information on the available device versions.

#### Contact

You can find your personal contact person at VEGA on our homepage under " Contact".