Datasheet ML120V00

Low Flow Coriolis Mass Flow Meter

> Introduction

Bronkhorst[®] model ML120V00 mini CORI-FLOW[™] Mass Flow Meters (MFMs) for liquids and gases are precise and compact instruments, based on the Coriolis measuring principle, designed to cover the needs of the low flow market. The MFMs offer "multi-range" functionality: factory calibrated ranges can be rescaled by the user, maintaining the original accuracy specs. The MFM contains a microprocessor based pc-board with signal and fieldbus conversion. The mass flow is provided as analog signal or digitally via RS232 or optional fieldbus. The flow range and wetted materials are determined depending of the type of fluid and the process conditions of the application.



> Technical specifications

Flow ranges

Minimum full scale Nominal flow Maximum full scale Minimum flow Rangeability MFM

Performance

Mass flow accuracy	: Liquid: \pm 0,2% of rate; Gas: \pm 0,5% of rate
Repeatability	: \pm 0,05% of rate \pm ½(ZS* x 100/flow)%
	based on digital output
Warm-up time	: > ½ hour after power up
	for optimum performance
Zero stability (ZS)*	: < ±10 mg/h
Density accuracy	: < ±5 kg/m ³
Temperature accuracy	: ±0,5 °C
Temperature effect**	: on zero: < 3 mg/h/°C;
	on span: < 0,005% Rd/°C;
	self heating (at zero flow): < 10°C
Mounting***	: Any position, attitude sensitivity negligible
Device temperature	:070°C;
Response time, meter	:≤200 msec

:5 g/h

:100 g/h

: 200 g/h

: 50 mg/h

: 1:4000

Guaranteed at constant temperature and for unchanging process and environment conditions. Depends on flow rate, heat capacity fluid, Tamb, T fluid and cooling capacity. ' To be rigidly bolted to a stiff and heavy mass or construction for guaranteed zero stability. External shocks or vibrations should be avoided.

Although all specifications in this datasheet are believed to be accurate, the right is reserved to make changes without notice or obligation.

mini CORI-FLOW Coriolis Mass Flow Meter model ML120V00

Mechanical parts Material (wetted parts) Sensor Process connections (welded) Seals Ingress protection (housing) Leak integrity Pressure rating MFM

Electrical properties

Power supply

Power consumption Analog output

Analog setpoint

Digital communication

Electrical connections

Analog/RS232 PROFIBUS DP

DeviceNet™ Modbus RTU/ASCII/FLOW-BUS EtherCAT[®]/PROFINET

: Stainless steel 316L or comparable : Single tube, DN 0.25; frequency 170 Hz ±20 Hz : Compression type or face seal couplings : Metal · IP40 : Outboard <2x10⁻⁹ mbar l/s He : 200 bara

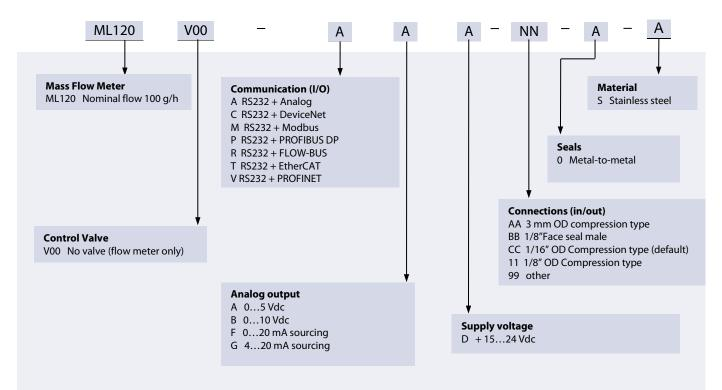
:+15...24 Vdc ±10% Max. ripple recommended: 50 mV tt ·max 2.5 W : 0...5 (10) Vdc, min. load impedance > 2 k Ω ;

0 (4)...20 mA (sourcing), max. load impedance < 375 Ω : 0...5 (10) Vdc, min. load impedance > 100 k Ω ; 0 (4)...20 mA, load impedance ~250 Ω · Standard RS232: Options: PROFIBUS DP. DeviceNet[™] Modbus RTU/ASCII, FLOW-BUS, EtherCAT[®], PROFINET

: 9-pin D-connector (male) : bus: 9-pin D-connector (female); power: 9-pin male D-connector (male) : 5-pin M12 connector (male) : RJ45 modular jack : 2 x RJ45 modular jack (in/out)

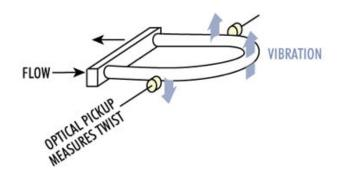


> Model number identification



> Coriolis principle of operation

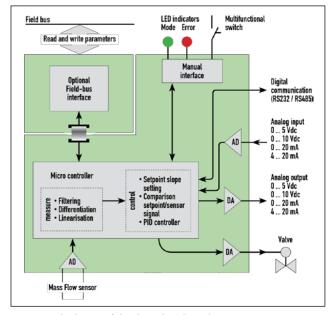
Instruments of the **mini CORI-FLOW™** series are based on the *Coriolis effect*: a fluid flows through a uniquely shaped, single loop sensor tube, forming part of an oscillating system. Coriolis forces cause a variable phase shift, which is detected by sensors and fed into the integrally mounted pc-board. The resulting output signal is strictly proportional to the real mass flow rate. Coriolis mass flow measurement is fast, accurate and inherently bi-directional. The **mini CORI-FLOW™** features density and temperature of the fluid as secondary outputs.



Schematic of a Coriolis flow sensor

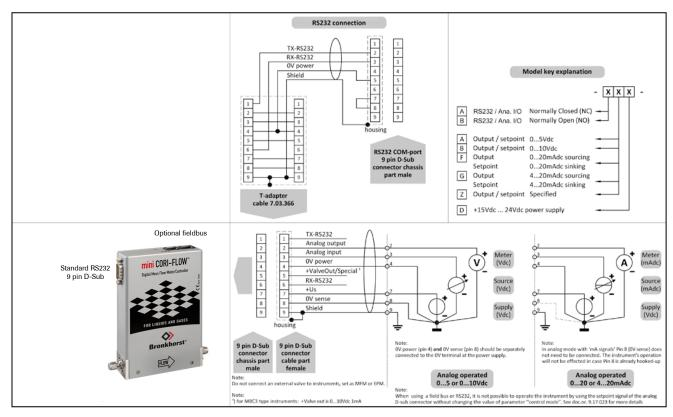
> State of the art digital design

mini CORI-FLOW[™] series are equipped with a digital pc-board, offering high accuracy, excellent temperature stability and fast response. The basic digital pc-board contains all of the general functions needed for measurement and control. In addition to the standard RS232 output the instruments also offer analog I/O. Furthermore, an integrated interface board provides DeviceNet[™], PROFIBUS DP, Modbus RTU/ASCII, EtherCAT[™], PROFINET or FLOW-BUS protocols.



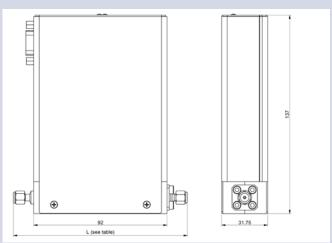
Functional scheme of the digital PC-board

> Hook-up diagram for analog or RS232 communication





> Dimensions (mm)



Length (L) incl. adapters		
OD Compression type	Size L	
1/16 inch	120	
other	on request	

> Options and accessories

Г

- Free software support for operation, monitoring, optimizing or to interface between digital instruments and windows software.	
- BRIGHT compact local Readout/Control module - E-8000 Power Supply/Readout Units	1000
- Interconnecting cables for power and analog/digital communication - PiPS Plug-in Power Supply	\bigcirc
- Heavy mass body and vibration-dampeners	

> Alternatives

- Model ML120V21 mini CORI-FLOW™ Mass Flow Controller (flow rates from 0,05 up to 200 g/h)	
- Model M12 mini CORI-FLOW™ Mass Flow Controller (flow rates from 0,1 up to 200 g/h) ; class IP65 - Model M13 mini CORI-FLOW™ Mass Flow Controller (flow rates from 1 up to 2000 g/h) ; class IP65	

